CONNECTIVITY.
COMMUNITY.
CONVENIENCE.



NEWPORT TOWER


REINTRODUCING NEWPORT TOWER





Ideally situated on the dynamic Jersey City Waterfront, Newport Tower offers the ultimate amenity-rich Class A office experience with direct access to Midtown and Downtown NYC. Full floors of 38,000 SF up to a contiguous block of 386,417 SF are currently available for lease. Large open floor plates with abundant natural light effectively maximize personal space and a compact center core makes for efficient design. Additional on-site amenities include a wide range of Midtown-South inspired dining options, a brand new tenant amenity center, private member-based gym and indoor skybridge connection to the Newport Centre Mall, a shopping destination with over 130 stores. Energy Star rated and LEED Gold certified, Newport Tower received the Kingsley Excellence Award for Tenant Satisfaction in 2020.

THE TRANSFORMATION



THE BRAND NEW LOBBY
WILL FEATURE COZY SEATING
AREAS, UPGRADED LIGHTING,
A NEW ENLARGED SECURITY
DESK, CURATED ARTWORK
AND A BAR AND CAFÉ.

A sweeping multi-million-dollar transformation is currently underway to elevate Newport Tower's presence and enhance the tenant experience. This will include a newly designed building entrance, lobby and tenant amenity center – slated for completion in 2021.

The new striking two-story atrium lobby accentuated by a sleek new building entrance will increase light and visibility, presenting an enhanced sense of arrival.






Other capital improvements include a brand new 5,400 SF glass-enclosed tenant lounge and conference center containing breakout and co-working spaces, a game room and state-of-the-art meeting rooms. There will also be an on-site bike storage room complete with all-new showers and lockers.

BUILDING AMENITIES

In addition to the brand-new tenant lounge, lobby cafe and conference center, Newport Tower features a wide range of Midtown-South inspired dining options including Just Salad, Gregorys Coffee, B. Good and Chipotle to name a few. Enjoy a lunch or meeting in one of the many seating areas of our outdoor plaza. Squeeze in a workout at our private on-site member-based gym. Take our indoor skybridge to the Newport Centre Mall.





TENANT LOUNGE



CONFERENCE CENTER



CO-WORKING SPACES



117-PERSON MEETING ROOM



GAME ROOM



BIKE STORAGE



CLUB METRO



AMPLE PARKING







CLUB METRO USA

The resort-style, member-based fitness center is located right in the building, providing top-of-the-line equipment and service for an affordable price.

- Premium equipment
- Fitness classes
- Sauna
- Tanning salon
- Juice bar
- Golf simulator



WATERFRONT WALKWAY

Just outside Newport Tower awaits the Hudson River Waterfront Walkway, one of Jersey's most prized possessions. The thoughtfully designed walkway stretches 18.5 linear miles over the Hudson, providing unparalleled views of the Manhattan skyline.

- Breathtaking skyline views
- Waterfront dining
- River breeze
- Lounging areas
- Bike path

NEWPORT CENTRE MALL

Connected to Newport Tower via skybridge, Newport Centre Mall offers three levels of retail with over 130 stores, a massive movie theater, and a wide range of dining to choose from.

- 11-screen AMC cineplex
- 1.2 million SF of shopping
- Midtown-style dining options
- 13 million shoppers annually

THE NEWPORT RIVER MARKET

Located on the Hudson River Waterfront, the Newport River Market combines community staples with upscale retail and fine goods.

- Two specialty supermarkets
- Spa
- Pharmacy
- Target
- Newport Spirits

NEWPORT GREEN PARK

So much more than a park...the 4.25-acre community hot spot features landscaped lawns, a boardwalk, planted gardens and the only urban beach on the Hudson.

- Acres of beautiful greenery
- Beach on the Hudson
- Scenic walking path
- Seasonal events
- Concerts
- Ice Rink











AMENITIES MAP

DINING

- 1. Ahri's Kitchen
- **Ample Hills Creamery** 2.
- 3. Ani Ramen
- 4. **Automat Kitchen**
- 5. **B.GOOD**
- **Babo Teahouse** 6.
- Bao by Kaya 7.
- 8. Battello
- 9. bwè kafe
- 10. Caffe Bene
- Chick-fil-A 11.
- Chinah
- Chipotle 13.
- 14. Così

12.

- 15. Fire & Oak
- Fresca Gourmet
- **Gregorys Coffee 17.**
- **Hudson Hall**
- **Just BeClaws** 19.
- 20. Just Salad
- 21. Komegashi Too
- 22. Loradella's Family Pizzeria
- Mantra 23.
- 24. Mathews Food and Drink
- Melt Shop 25.
- Milk Sugar Love 26.
- 27. **New Thanh Hoai**
- 28. O'Hara's
- 29. Orale
- Panera Bread
- Pet Shop 31.
- Poke n' Ramen 360 32.
- Pret A Manger 33.
- 34. Rustique Pizza
- Starbucks 35
- 36. **Sweetberry Jersey City**
- 37. The Archer
- The Cheesecake Factory 38.
- The Little Beet 39.
- The Lutze 40.
- Zinburger

RETAIL

- **Adidas** 1.
- Bed Bath & Beyond
- 3. **Best Buy**
- 4. Carlo's Bakery
- **Charlotte Russe** 5.
- 6. **CVS**
- 7. **Duane Reade**
- 8. **Edible Arrangements**
- **Express**
- Forever 21
- H&M
- Kohl's Jersey City 12.
- 13. LOFT
- 14. Macy's
- 15. Men's Wearhouse
- 16 Michael Kors
- **Morton Williams**
- **Newport Centre Mall** 18.
- **Newport Spirits** 19.
- **Staples**
- **Target**
- Zara

ARTS & CULTURE

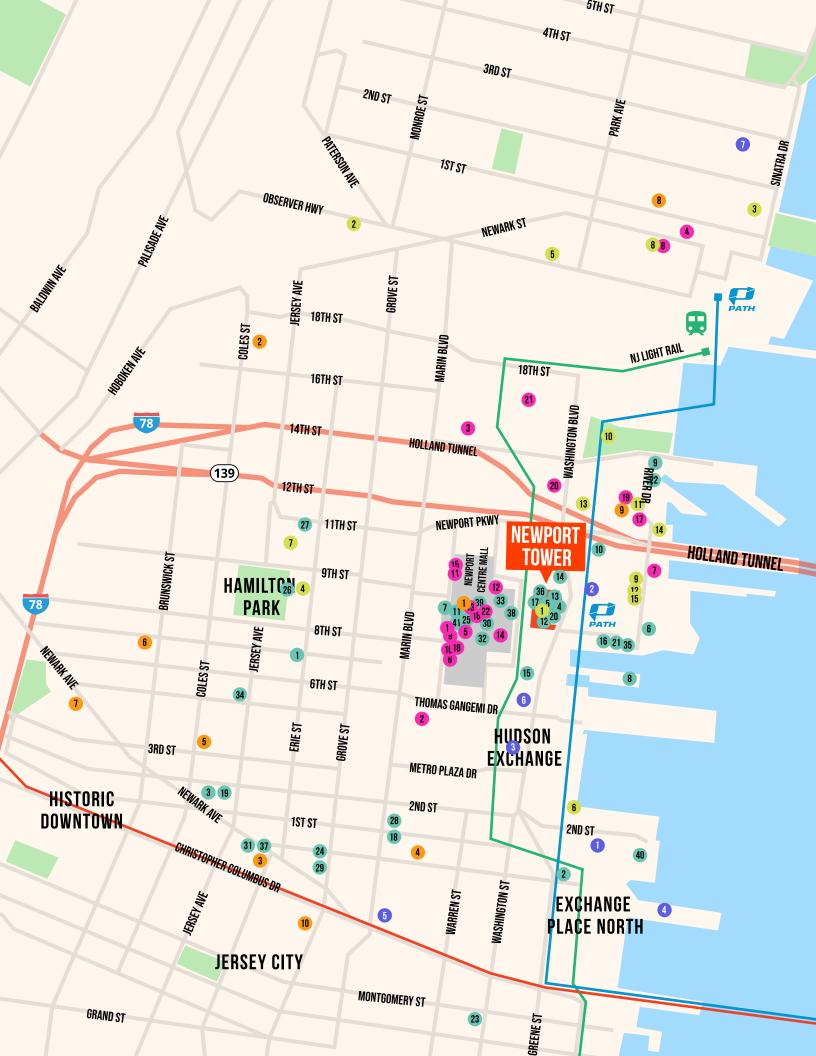
- **AMC Newport Centre 11**
- 2. **Art House Productions**
- 3. Barcade
- **Departed Soles Brewing** 4.
- 5. **Grassroots Community**
- HudsonPLAY 6.
- 7. Jersey City Theater Center
- McSwiggan's Pub
- **Newport Skates**
- 10. Pint

HOSPITALITY

- **Candlewood Suites** 1.
- 2. **Courtyard by Marriott**
- DoubleTree by Hilton Hotel 3.
- 4. **Hyatt Regency**
- Residence Inn by Marriott
- The Westin 6.
- 7. W Hoboken

- Club Metro USA
- CrossFit Hoboken
- 3. Crunch Fitness - Hoboken
- 4. **Hamilton Health & Fitness**
- 5. **Hudson River Athletics**
- 6. **Hudson River Waterfront Walkway**
- 7. My Gym Jersey City
- 8. **New York Sports Clubs**
- **Newport Fitness** 9.
- **Newport Green Park**
- **Newport River Market Garage**
- **Newport Swim & Fitness**
- **River School Newport**
- **Stevens Cooperative School**
- Wang Chen Table Tennis Club

Newport Tower On-site Amenities





TO GET A LOOK AT THE GREATER PICTURE, JERSEY CITY IS RANKED...

#1 most diverse city in the U.S.

#10 most artistic city in the U.S.

#1

most livable city in the U.S.

#2

fastest growing metropolitan area in NJ.

#7

best place to live for young professionals in NYC area.

WALKABILITY

Newport offers the convenience of city life with much more space. All the food and shopping you could possibly want are within walking distance.

- Walking score of 87
- Driving is optional
- Two major shopping centers
- Great nightlife
- Less crowds

SURROUNDING JERSEY CITY AREA

Often referred to as NYC's 6th Borough, Jersey City has become one of the fastest growing cities in New Jersey. JC is quickly making a name for itself as a hub for arts, culture and food.

- Michelin star restaurants
- Thriving business sector
- Vibrant nightlife scene
- Easy access to NYC
- Low cost of living
- More square footage



PROXIMITY AND EASE OF ACCESS

Several transportation options like the PATH, NJ Transit and Light Rail make commuting to Newport a cinch.

7 MIN

to WTC/Downtown

3 MIN

to NY Waterway Ferry

15 MIN

to Penn Station

1 MIN

to Holland Tunnel

1 MIN

to Newport Path

LIGHT RAIL

stop onsite at NT

BEST CONNECTED SUBMARKET ON THE EAST COAST

DRIVE-TIMES FROM NEWPORT TOWER:

24 min GW Bridge

14 min Lincoln Tunnel

5 min Holland Tunnel

28 min Upper East Side

24 min Upper West Side

20 min Times Square

35 min Brooklyn

7 min Hoboken Transit Terminal

15 min Newark Airport

20 min Newark Penn Station

28 min Montclair, NJ

36 min Ridgewood, NJ

MASS TRANSIT TIMES FROM NEWPORT TOWER:

15 min New York Penn Station

7 min World Trade Center

25 min Times Square

35 min Brooklyn

5 min Hoboken Transit Terminal

50 min Newark Airport

35 min Newark Penn Station

2 hr Philadelphia 33rd St Station

4 hr Washington DC

4.5 hr Boston



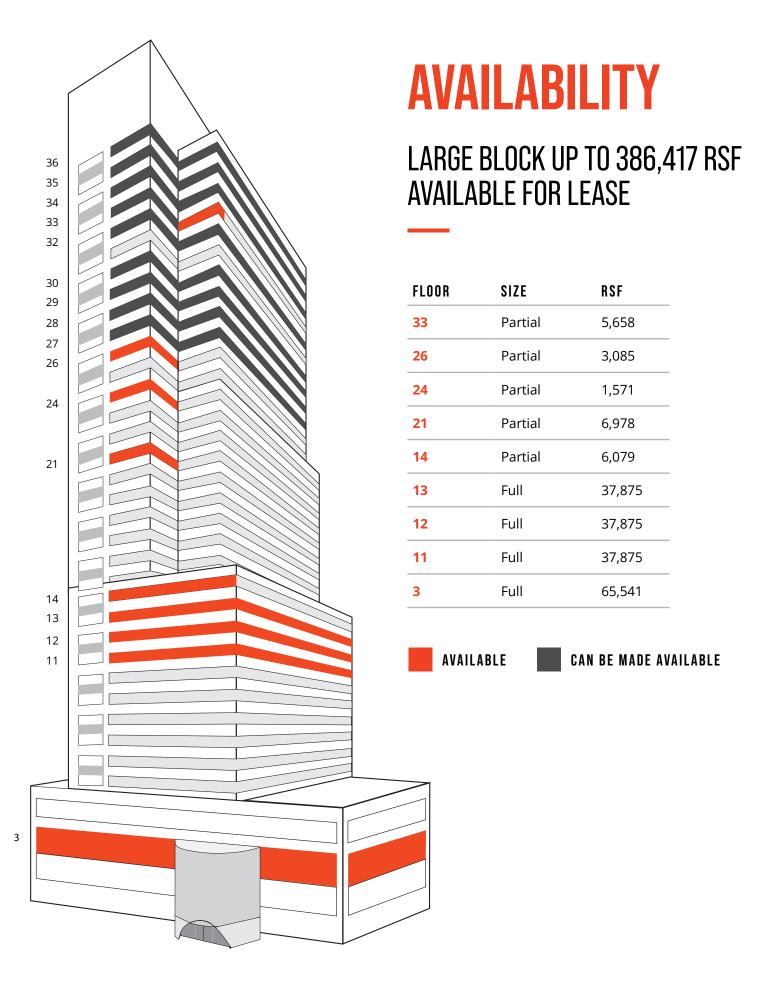


FLEXIBLE OPEN LAYOUTS





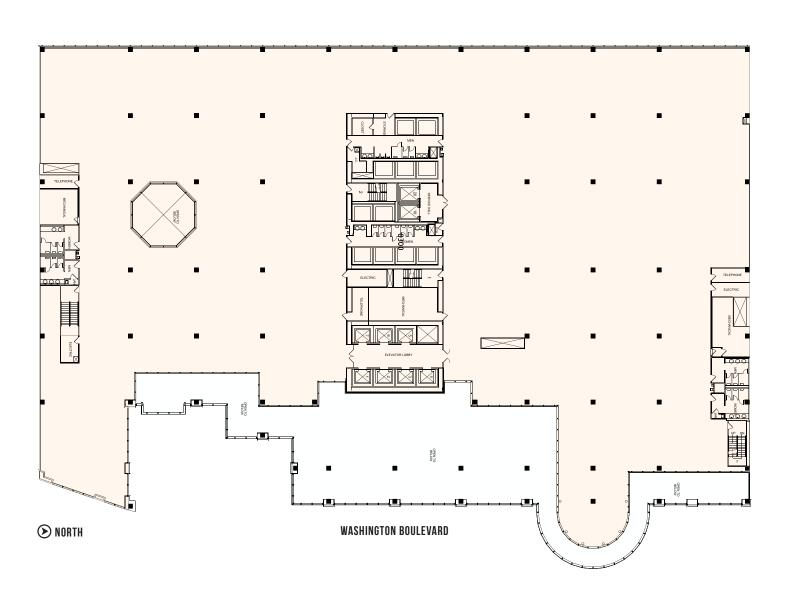




FLOOR PLANS

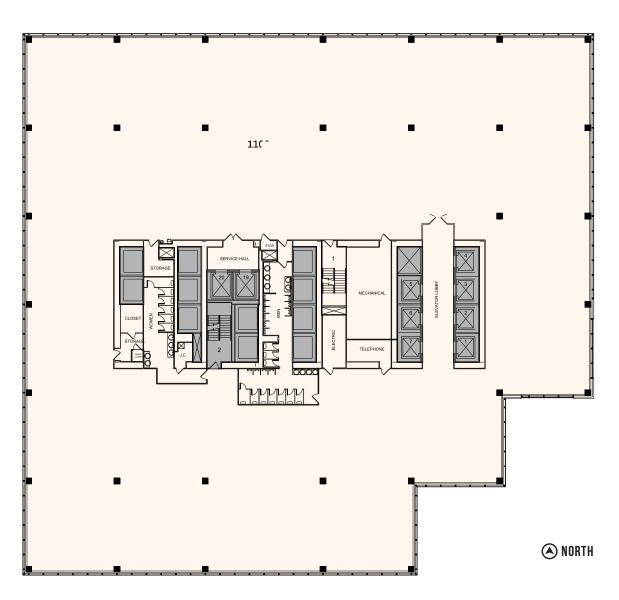
3RD FLOOR

65,541 RSF



11TH-13TH FLOORS

37,875 RSF



WASHINGTON BOULEVARD

FACTS & STATS

TYPICAL FLOOR PLATES

Floors 1-2: 23,000 - 32,000 RSF

Floors 3 - 4: 65,000 - 72,000 RSF

Floors 5 -14: 37,000 - 39,000 RSF

Floors 15 - 24: 22,000 - 24,000 RSF

Floors 24 - 36: 22,000 - 23,000 RSF

FLOOR LOAD

50 lbs. PSF

ELECTRIC

11,000-amp service with 6 watts per square foot for base building tenants. The Building also has 4,780 kilowatts of generator power from 4 generators.

HVAC

Main condenser water system with 5 cooling towers totaling 4,400 tons. Up to 400 tons of additional cooling capacity (outside air).

Three (3) Evapco evaporative cooling tower systems on the 37th floor; Four (4) associated pumps connected to the cooling tower system with two heat exchangers.

Each floor has an A/C between 60-85 tons each with variable air volume box distribution system.

CONSTRUCTION

Steel framing with concrete slabs on metal deck. Exterior front (east side) is precast with double pane glass. North, west and south exterior has double pane glass with spandrel glass between floors.

SPRINKLERS

100% sprinklered.

ELEVATORS

- (18) destination dispatch passenger elevators in high, mid and low rise, all with 4,000 lbs. capacity.
- (2) freight elevators with 5,000 lbs. capacity.
- (1) hydraulic elevator

PARKING

24-hour enclosed parking with 426 off-site spaces.

LIFE SAFETY SYSTEM

Class 'E' Simplex fire system with over 4,000 points available; one generator dedicated to the life safety systems including back-up lighting, fire alarm system and elevator recall.

SECURITY

24/7 Security Console located on the 2nd floor Lobby. Console features include security access system and controls, digital video recording and monitoring, turnstile controls and visitor management system.

TELECOM

(3) telecom entry points provide telephone and highspeed internet on 3 separate sides of the building. Choice of 8 high-speed fiber providers.

OTHER FEATURES

24-hour building maintenance.

Across the street from the Newport PATH station, providing direct access to both Midtown Manhattan (15 minutes) and Downtown Manhattan (7 minutes).

NJ Transit Light Rail stops at the building and is one stop from Hoboken Terminal.

SUSTAINABILITY



A HEALTHIER WORKPLACE MEANS INCREASED EMPLOYEE PRODUCTIVITY

At Newport Tower, we believe that environmental awareness affects the way we manage our corporate activities and our delivery of services. The Energy Star rated, LEED Gold certified building embraces leading sustainability practices including energy efficiency efforts, carbon emission reductions, waste diversion, and water conservation.

OUR NEW COVID-19 SAFETY MEASURES WILL INCLUDE THE FOLLOWING:

PHYSICAL DISTANCING & ETIQUETTE

It is recommended that all employees and visitors wear masks or face coverings in common areas. Touchless entry is in place and hand sanitizing stations will be located in all shared spaces.

BUILDING OPERATIONS

There will be designated entrances as well as designated exits from the building. Clear physical barriers have been installed at security and concierge desks. We will limit the use of elevators to two people at a time.


AIR

We use MERV13 Filtration, the gold standard for a safe environment. We have increased outdoor air and ventilation rates; our building has the capability of using 100% outdoor air, subject to adjustments.

CLEANING

Enhanced sanitization and disinfection of high 'touch points' i.e. elevator buttons, escalator handrails, entrance and exit door handles, washroom door handles and fixtures, etc.

OWNERSHIP



INNOVATION-DRIVEN

BentallGreenOak is a leading, global real estate investment management advisor and a globally-recognized provider of real estate services.

BentallGreenOak serves the interests of more than 750 institutional clients with expertise in the asset management of office, retail, industrial and multi-residential property across the globe. BentallGreenOak has offices in 24 cities across twelve countries with deep, local knowledge, experience, and extensive networks in the regions where we invest in and manage real estate assets on behalf of our clients. BentallGreenOak is a part of SLC Management, which is the institutional alternatives and traditional asset management business of Sun Life. For more information, please visit www.bentallgreenoak.com



LEASING



ROBERT RUDIN

Vice Chairman

201.508.5228

robert.rudin@cushwake.com

DAVID DEMATTEIS

Executive Director

201.460.3383

david.dematteis@cushwake.com

DIRK HROBSKY

Executive Managing Director

212.328.4203

dirk.hrobsky@cushwake.com

MINA SHEHATA

Director

201.460.3364

mina.shehata@cushwake.com

NEWPORT TOWER

newporttowernj.com

525 Washington Boulevard Jersey City, New Jersey



